EMLEDXBM


SPECIFICATION SHEET



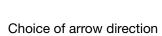


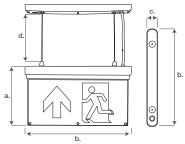
Sold Seperatly





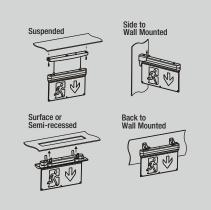






DESCRIPTION

- 2.7W IP20 LED maintained emergency exit sign.
- 3-in-1 (Suspended, Side Wall Mounted & Rear Wall Mounted).
- Recessed Kits Sold Seperatly
- 6000K
- Lumen output: 200lm (mains) 170lm (battery)
- Input Voltage: 220-240V
- Double sided legend
- Polycarbonate body & diffuser
- Charging time: 24 Hours
- 3 Hour emergency
- Input Frequency: 50/60Hz
- Working temperature 36°C
- Designed to BS EN60598-2-22
- LiFeP04 batteries
- 2 year battery guarantee
- 5 Year Guarantee



CLASSIFICATION





RoHS

DIMENSIONS/DRAWING

- (a.) 200mm Length
- (b.) 330mm Width
- (c.) 25mm Depth
- (d.) 435mm Adjustable Drop

FINISH

WHITE

Emco House, Units 6-10, Marshgate Drive Hertford, Hertfordshire, SG13 7JY, UK

sales@emcogroup.co.uk www.emcogroup.co.uk Tel: 01992 582033



emcolite

emcosafe

emcovent

EMCOLED

Fax: 01992 582044

